





#### 2018 // SNOWMOBILES

Welcome to our 2018 line-up. The most complete line-up of purpose-built sleds for how and where you ride – from the deep snow to the trails. We build sleds that work for you – because we're riders too.



LIGHTEST. STRONGEST. MOST FLICKABLE.
DEEP SNOW: PGS. 6-9



**SWITCHBACK**SMOOTHEST RIDING. MOST VERSATILE.

ON 8 OFF TRAILS: PGS. 10-13



WORLD'S MOST CAPABLE CROSSOVER.
ON 8 OFF TRAILS: PGS. 14-17



SHARPEST HANDLING.
QUICKEST ACCELERATING.
TRAIL PERFORMANCE: PGS. 18-21



LEGENDARY PERFORMANCE. SIMPLY FUN.
PERFORMANCE: PGS. 22-25



LIMITLESS POSSIBILITIES.
RECREATIONAL UTILITY: PGS. 26-29





# TERRAIN DOMINATION®

Polaris® Snowmobiles are about allowing riders to do anything and go anywhere they want because of their Polaris sleds. We get them on the Best Sleds built by the Best Team and deliver the Best Experience. We design Polaris Snowmobiles with four key design philosophies in mind: Rider-First, Confident Control, Quick & Responsive, Proven Quality & Reliability.









### RIDER FIRST


Quite simply, it's about delivering you the best sled. Sleds purpose-built for where you ride and how you ride. Built with innovative technology and exclusive customization to give you the perfect sled, designed specifically for you.

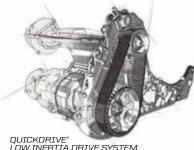




We strive to build sleds with the perfect Rider Balanced® position depending on your style of riding, with front suspensions that eliminate bump steer and rear suspensions that provide just the right amount of weight transfer. Sleds that handle intuitively, confidently, and let you ride longer. And sleds that are purpose-built for your riding.







## QUICK & RESPONSIVE

We know that a sled that is light and responsive is the most fun to ride. We build them with the best power-to-weight in the business and the proven, quick-revving Cleanfire® engines to give you a light and lively ride. Engineering your best ride ever.

PROVEN QUALITY, RELIABILITY & PERFORMANCE

At Polaris we are driven to provide the best quality, reliability and performance in powersports. It's the core of what we do. We're confident in our sleds, and so is the industry. Our AXYS® platform sleds continue to win magazine honors and post top speeds and quickest E.T.s at the AmSnow New York Shootout.











## INSTANTANEOUS

The combination of the raised, lightweight AXYS° chassis, the rigid RMK° rear suspension, the powerful 800 H.O. Cleanfire° Engine and Polaris-exclusive track designs pop the RMK° on top of the snow.

### RIDER BALANCED® CONTROL

The AXYS® RMK® maintains the RMK®s renowned Rider Balanced® positioning that delivers ultimate control while the compact AXYS® body design allows you to hold the steepest sidehill lines without constant correction.





### IMMEDIATE RESPONSE

The world's lightest mountain sled at 408 lbs. Built on the light and rigid AXYS® Chassis, this sled is incredibly responsive to rider inputs allowing you to change direction and maneuver confidently in all conditions.















SMOOTHEST RIDING. MOST VERSATILE.

## RIDER BITE OR/LITE BALANCED® CONTROL



By placing the rider in the right location on the sled, we've built a sled that corners flat without sacrificing the fun

factor. More precise handling both on trail and off-trail.



## UNRIVALED ACCELERATION

When developing the AXYS® platform, Polaris engineers minimized weight throughout the sled without compromising strength. The 800 Switchback® PRO-S is the lightest sled in its class and dominated the competition showing its unrivaled acceleration at the AmSnow New York Shootout.



Ergonomic controls, integrated storage, enhanced wind protection and industry-first LED headlights, ergonomics and comfort are woven directly into the AXYS® platform's design.







#### SWITCHBACK® PRO-S

#### **ULTIMATE CORNERING & HANDLING**

#### **KEY FEATURES:**

- > 800 H.O./600 Cleanfire® Engines
- > PRO-XC™ Rear Suspension
- > 1.25" RipSaw II Track
- > Walker Evans® Piggyback Needle Shocks



#### SWITCHBACK® PRO-X

#### EXTREME BIG BUMP CONTROL

#### **KEY FEATURES:**

- > SnowCheck Exclusive Model & Color
- > 800 H.O. Cleanfire® Engine
- > Stiffer Suspension Calibration
- > 1.75" Backcountry X, 1.25" RipSaw II, or 1.35" Cobra Track
- > Walker Evans® Piggyback Needle Shocks

800 SWITCHBACK® XCR™

> 1.5" Longer IFS Shocks

#### SWITCHBACK ADVENTURE®

#### VERSATILE, DO-IT-ALL CROSSOVER

#### **KEY FEATURES:**

- > 800 H.O./600 Cleanfire® Engines
- > 1.35" Cobra Track
- > FOX® QS3 Shocks
- > Lock & Ride® Adventure Cargo System
- > Electric Start & 12V Outlets













## RIDER BALANCED® HANDLING

The AXYS® Titan Chassis positions the rider for Rider Balanced® Control in all riding situations and delivers unmatched handling in even the world's most extreme terrain and conditions.

### DEEP SNOW AGILITY

The Polaris Titan delivers unmatched flotation and agility with the AXYS chassis. Featuring an articulated rear suspension design that requires no adjustments to go from 2-up to towing large loads and a design that allows you to easily backup over obstacles.

## CAPABILITIES



The Polaris Titan "is equipped with rider-centric innovations to dominate in the most extreme conditions. Titan offers unmatched cargo carrying and towing capabilities, along with innovative storage solutions. The new Power Boosting Regulator delivers maximum electrical power at idle and low RPMs for comfort and convenience.

### 

WORLD'S MOST CAPABLE CROSSOVER.



#### AGILE & ADAPTABLE

#### **KEY FEATURES:**

- > 800 H.O. Cleanfire® Engine
- > Polaris Titan™ Articulated Rear Suspension
- > 20" x 155" x 1.375" RipSaw Track
- > Polaris® IFP Shocks
- > PRO-Float Skis
- > Electric Start







#### POLARIS TITAN™ XC

HIGH-PERFORMANCE. CROSS-COUNTRY TOUGH

#### **KEY FEATURES:**

- > 800 H.O. Cleanfire® Engine
- > Polaris Titan™ Articulated Rear Suspension
- > 20" x 155" x 1.8" Cobra Track


> FOX® QS3 Shocks

> Gripper Skis



800 POLARIS TITAN™ XC





#### POLARIS TITAN™ ADVENTURE

DO-EVERYTHING CROSSOVER

#### **KEY FEATURES:**

- >800 H.O. Cleanfire® Engine
- > Polaris Titan™ Articulated Rear Suspension
- > 20" x 155" x 1.5" Cobra Track
- > FOX® OS3 Shocks
- > PRO-Float Skis

- > Touring Passenger Seat
- > Lock & Ride® Versa Cargo Box & Rack
- > Polaris Interactive Digital Display
- > Electric Start

### WHAT MAKES THE POLARIS TITAN™ WORK:



### LOCK & RIDE® STORAGE PLATFORM

Integrated design allows for maximum storage, with or without passenger seat. Industry-leading carrying capacity of 85 lb. (38.5 kg.) and integrated Lock & Ride® mounting system holds cargo box and other storage accessories.



#### ALPHA TRANSMISSION

Provides smooth shifting and drive ranges to suit even the most extreme conditions or situations. 1200 lb. towing capabilities with High, Low, Reverse, and Neutral.



### COOLING SYSTEM WITH RADIATOR

World's most robust performance snowmobile cooling system. Radiator and fan design ensures reliable engine operation when sled is being ridden in extreme or low-snow conditions.



#### POWER BOOSTING REGULATOR

Matched to our proven 800 H.O. Cleanfire® engine, this industry-first delivers maximum electrical power at idle and low RPMs. Ensures electrical power for rider comfort and convenience features, such as accessory heated seats, hand-warmers, battery charging and other accessories.









By placing the rider in the right location on the sled, we've built a sled that corners flat without sacrificing the fun factor. Better control in big bumps AND chatter bumps.

## UNRIVALED ACCELERATION

When developing the AXYS® platform, Polaris engineers minimized weight throughout the sled without compromising strength. Combine that with our quick-revving and proven 800 H.O. Cleanfire engine and it's no wonder that the 800 RUSH® PRO-S has won industry Best-in-Class and Real World Sled of the Year awards.



### RIDER-CENTRIC COMFORT

Ergonomic controls, integrated storage, enhanced wind protection and industry-first LED headlights, ergonomics and comfort are woven directly into the AXYS® platform's design.











### LEGENDARY PERFORMANCE

For over 30 years the INDY® name has stood for performance. Built on the proven PRO-RIDE® chassis and featuring a race-proven independent front suspension and INDY® coupled rear suspension — it continues. Delivering great ride quality and intuitive handling... the INDY® way.

### SIMPLY **FUN**

A day of riding is measured by miles and smiles. With comfortable seats, confidence-inspiring skis and integrated storage options — you'll be posting both all ride long.

## PROVEN

The INDY® line-up is purpose-built for all riders. From young riders learning on their first 120, to the industry-loved 600 INDY® SP or two-up riders on their 550 LXT. They are all designed and built to deliver confidence that makes your day on the snow the best it can be.



#### INDY SP

HIGH-PERFORMANCE TRAIL

#### **KEY FEATURES:**

- > PRO-RIDE® Chassis
- > 600 Cleanfire® Engine

> Race-Proven Front Suspension





FIND OUT MORE ABOUT THE INDY

TERRAINDOMINATION.COM









#### **INDY**®

**VALUE TRAIL** 

#### **KEY FEATURES:**

- > PRO-RIDE® Chassis
- > 600 Cleanfire® or 550 Fan Engines
- > Race-Proven Front Suspension



#### **INDY**®LXT

**VALUE TRAIL TOURING** 

#### **KEY FEATURES:**

- > PRO-RIDE® Chassis
- > 550 Fan-Cooled Engine
- > Cargo Rack
- > 2-up Seat and Backrest
- > Electric Start
- > Tall Windshield & Mirrors
- > Available in Sonic Blue or Silver

#### INDY®ADVENTURE

VERSATILE, DO-IT-ALL VALUE

#### **KEY FEATURES:**

- > PRO-RIDE® Chassis
- > 550 Fan-Cooled Engine
- > 144 x 1.35" or 155 x 1.6" Cobra Track
- > Lock & Ride® Convertible Passenger Seat & Cargo System
- > Electric Start
- > Tall Windshield & Mirrors









### FLOTATION

The Voyageur® family is built to deliver performance wherever your snowmobiling day takes you. From accessing the powerline to checking the trap line, aggressive tracks and tough, wide PRO-Float skis keep you on top of the snow.

## UNMATCHED HAULING

With its hitch, rear rack, and Polaris® rear suspension technology, the capable Voyageur® maintains control and precision whether under load on-trail or in the deep snow.

## PROVEN HANDLING

With the perfect blend of RMK® DNA and Polaris® suspension technology, the Voyageur® delivers the best off-trail performance with confident trail handling at any speed.

### VOYAGEUR LIMITLESS POSSIBILITIES.

#### 600 VOYAGEUR® 144

AGILE, ALL PURPOSE SPORT-UTILITY









TERRAINDOMINATION.COM









We build the best sleds, so you can have your best days on snow. But we don't stop there. We build all the gear you need to live the sled life. High-performance and high-quality outerwear that you can rely on to keep you warm and dry all day. The parts and accessories that make your sled the perfect extension of you. And casual wear that let's you show off your pride at the pitstop, at the gas station — or lounging in front of the fire.



















	MODEL NAME	800 PRO-RMK*174	800 PRO-RMK*163	600 / 800 PRO-RMK* 155	800 RMK" ASSAULT" 155	800 SKS 155	800 SKS 146	600 RMK*144
	Fuel Capacity (gal/liters)	11.5 / 43.5	11.5 / 43.5	11.5 / 43.5	11.5 / 43.5	11.5 / 43.5	12 / 45.4	12 / 45.4
<u>, [</u>	Overall Height (in./cm.)	49.125 / 124.7	49.125 / 124.7	49.125 / 124.7	49.125 / 124.7	49.125 / 124.7	51 / 129.5	46 / 117
	Overall Width (in./cm.)	46.5 / 118.1	46.5 / 118.1	11.5/43.5         11.5/43.5         11.5/43.5         11.5/43.5         11.5/43.5         49.125/124.7         49.125/124.7         49.125/124.7         49.125/124.7         49.125/124.7         49.125/124.7         49.125/124.7         49.125/124.7         49.125/124.7         49.125/124.7         49.125/124.7         49.125/124.7         49.125/124.7         49.125/124.7         49.125/124.7         49.125/124.7         66.5/118.1         46.5/118.1         46.5/118.1         67.119.1         67.119.1         67.119.1         67.119.1         67.119.1         67.119.1         67.119.1         67.119.1         67.119.1         67.119.1         67.119.1         67.119.1         67.119.1         67.119.1         67.119.1         67.119.1         67.119.1 <th>46.5 / 118.1</th> <th>46.5 / 118.1</th> <th>46.5 / 118.1</th> <th>46.5 / 118.1</th>	46.5 / 118.1	46.5 / 118.1	46.5 / 118.1	46.5 / 118.1
N N	Person Capacity	One	One		One	One	One	
MI	Ski Center Distance (in./cm.)	39 - 40 - 41 / 99.1 - 101.6 - 104.1	39 - 40 - 41 / 99.1 - 101.6 - 104.1	39 - 40 - 41 / 99.1 - 101.6 - 104.1	41.5-42.5-43.5/105.4-108-110.5	39 - 40 - 41 / 99.1 - 101.6 - 104.1	39 - 40 - 41 / 99.1 - 101.6 - 104.1	39-40-41/99.1-101.6-104.1
<b>-</b>	Estimated Dry Weight (lbs./kg.)	442 / 200.4	413 / 187.3	412 / 186.9 // 408 / 185	418 / 189.6	443 / 200.9	460 / 208	455 / 206
	Overall Length (in./cm.)	142 / 360.6	134.4 / 341.4	131 / 332.75	131/332.75	131/332.75	125 / 317.5	12/45.4 46/117 46.5/118.1 One 39-40-41/99.1-101.6-104.1 455/206 125/317.5 AXYS® Radial Chaincase P-85/TEAM® LWT
2	Disc Brake Type	AXYS® RMK® LWT	AXYS® RMK® LWT	AXYS® RMK® LWT	AXYS® RMK® LWT	AXYS® RMK® LWT	AXYS® Radial	AXYS® Radial
	Drive System Type	Chaincase	QuickDrive®	QuickDrive®	Chaincase	Chaincase	Chaincase	Chaincase
HA H	Drive / Driven Clutch	P-85/TEAM®LWT	P-85/TEAM®LWT	P-85/TEAM®LWT	P-85/TEAM®LWT	P-85/TEAM®LWT	P-85 / TEAM® LWT	P-85/TEAM®LWT
IVE	Exhaust	Single, 3 Stage VES w/Smart Actuator	Single, 3 Stage VES w/Smart Actuator	SC VES, Single // 3 Stage VES	Single, 3 Stage VES w/Smart Actuator	Single, 3 Stage VES w/Smart Actuator	Single, 3 Stage VES w/Smart Actuator	SC VES, Single
NGINE BURI	Fuel System	Cleanfire® Injection	Cleanfire® Injection	Cleanfire® Injection	Cleanfire® Injection	Cleanfire® Injection	Cleanfire® Injection	Cleanfire® Injection
	Ignition	Cleanfire® 3D	Cleanfire® 3D	DC-SDI // Cleanfire® 3D	Cleanfire® 3D	Cleanfire® 3D	Cleanfire® 3D	DC-SDI
	Engine Type/Cooling	Liquid Cooled	Liquid Cooled	Liquid Cooled	Liquid Cooled	Liquid Cooled	Liquid Cooled	Liquid Cooled
<u> </u>	Cylinders-Displacement (cc)	2-795	2-795	2-599 // 2-795	*	•••	2 - 795	2-599
	Bore x Stroke (mm)	85 x 70		77.25 x 64 // 85 x 70			85 x 70	77.25 x 64
PARTICIPATION OF THE PROPERTY	Front Shocks	Walker Evans® Comp. Adj. Piggyback	Walker Evans® Impact-Extruded Monotube				Walker Evans® Comp. Adj. Piggyback	RydeFX® MPV
	Front Suspension	AXYS® RMK® Adjustable	AXYS® RMK® Adjustable	AXYS® RMK® Adjustable	AXYS® Assault® Adjustable	AXYS® RMK® Adjustable	AXYS® RMK® Adjustable	AXYS® RMK® Adjustable
	Front Track Shock	Walker Evans® Impact-Extruded Monotube	Walker Evans® Impact-Extruded Monotube			Walker Evans® Impact-Extruded Monotube	Walker Evans® Comp. Adj. Piggyback	RydeFX® MPV
	Front Travel (in./cm.)	9/22.9	9/22.9	9/22.9	10 / 25.4	9/22.9	9/22.9	9.3 / 23.6
Į L	Rear Suspension	AXYS® RMK®	AXYS® RMK®	AXYS® RMK®	AXYS® RMK®	AXYS® RMK®	IGX 146	IGX 144
SUSPENSION	Rear Track Shock	Walker Evans® Comp. Adj. Piggyback	Walker Evans® Impact-Extruded Monotube				Walker Evans® Comp. Adj. Piggyback	RydeFX® MPV
	Rear Travel (in./cm.)	15.95 / 40.5	16/40.6	16/40.6	16/40.6	16/40.6	16/40.6	16/40.6
Ì	Ski Type	Gripper	Gripper	Gripper	Gripper	Gripper	Gripper	Gripper
Ì	Track Width/Length/Height (in.)	15 x 174 x 3.0 Series 7	15 x 163 x 2.6 Series 6	15 x 155 x 2.4 // 15 x 155 x 2.6 Series 6	15 x 155 x 2.6 Series 6	15 x 155 x 2.4 Series 5.1	15 x 146 x 2.25 Peak	15 x 144 x 2.0 Series 4
一	12v Outlet	Accessory	Accessory	Accessory	Accessory	Accessory	Accessory	Accessory
ĺ	Color / Graphics	SnowCheck Select Option	INDY® Red	White Lightning // Black Pearl	Matte Titanium	Super Steel	Black Pearl	Sonic Blue
	Electric Start	SnowCheck Select Option	Option / Accessory	Option / Accessory	Option / Accessory	Standard	Option / Accessory	Option / Accessory
[	Fuel Gauge	Mechanical	Mechanical	Mechanical	Mechanical	Mechanical	Electronic	Electronic
	Hand & Thumb Warmers	Std. Adjustable	Std. Adjustable	Std. Adjustable	Std. Adjustable	Std. Adjustable	Std. Adjustable	Std. Adjustable
I	Handlebar Type	LE Option	High-Rise ProTaper®	High-Rise ProTaper®	High-Rise ProTaper®	High-Rise ProTaper®	ProTaper® w/Mountain Hoop	Steel w/Mountain Hoop
ļ	Riser Type	N/A	•		•	•••	3.5" (89mm) Fixed	• · · · · · · · · · · · · · · · · · · ·
ពួ	Heated Passenger Grips	N/A	N/A	N/A	N/A	N/A	N/A	N/A
ž	Mirrors	Accessory	•	• · · · · · · · · · · · · · · · · · · ·	•	•	Accessory	• • • • • • • • • • • • • • • • • • • •
- FA	Rear Rack / Tow Hitch	N/A	•	•••••••••	•	•••••••	Accessory	•
۱	Reverse	PERC®	PERC®	PERC®	PERC®	***************************************	PERC®	•
	Storage	Standard	•	••	•	*	Standard	•
ļ	Seat Type	PRO-LITE	• · · · · · · · · · · · · · · · · · · ·	••••••••	•	••••••	AXYS® Performance	•
	Security System	Option / Accessory	Option / Accessory	•	•	•	Option / Accessory	•
	Speedometer	SnowCheck Select Option	•		•	•••••••••••••••••••••••••••••••••••••••	Digital	•
ļ	Tachometer	SnowCheck Select Option	•	*	•	······································	Digital	•
ļ	Temp / Low Oil Light	SnowCheck Select Option	High Temp / Low Oil Light			High Temp / Low Oil Light	High Temp / Low Oil Light	High Temp / Low Oil Light
	Windshield	SnowCheck Select Option	AXYS® Low 7", Black	AXYS® Low 7", Black	AXYS® Low 7", Black	RMK® Mid, Matte Black	AXYS® Deep Snow Mid 13", Matte	AXYS® Deep Snow Mid 13", Smoke





















	MODEL NAME	800 POLARISTITAN* SP	600/800 RUSH*XCR**	600/800 RUSH*PRO-S	800 RUSH" PRO-X SNOWCHECK EXCLUSIVE	600 INDY°SP	600 INDY*	550 INDY*	550 INDY*144
-	Fuel Capacity (gallons/liters)	14/53	12 / 45.4	12 / 45.4	12/45.4	11.5 / 43.5	11.5/43.5	11.5/43.5	11.5/43.5
., 1	Overall Height (in./cm.)	54/137	46/116.8	46 / 116.8	48 / 121.9	48/122	48/122	48/122	48 / 122
NO.	Overall Width (in./cm.)	48 / 122	47/119.4	47 / 119.4	47/119.4	48 / 122	48/122	48/122	48 / 122
NSI	Person Capacity	One	One	One	One	One	One	One	One
DIMENSIONS	Ski Center Distance (in./cm.)	39 - 40 - 41 / 99.1 - 101.6 - 104.1	42.5 / 108	42.5 / 108	42.5 / 108	42.5 / 108	42.5 / 108	42.5 / 108	42.5/108
	Estimated Dry Weight (lbs./kg.)	602 / 273	449 / 203.7 // 448 / 203.2	432 / 196 // 431 / 195.5	435 / 197.3	449/204	447 / 203	422 / 191.4	429 / 194.5
ĺ	Overall Length (in./cm.)	129/328	114/289.6	114/289.6	114/289.6	114/289	114/289	114/289	124/315
	Disc Brake Type	Titan Hydraulic	AXYS® Race Radial	AXYS® Radial	AXYS® Radial	Phantom, Hydraulic	Phantom, Hydraulic	RMK® Hydraulic	RMK® Hydraulic
z ĺ	Drive System Type	Titan Alpha Transmission	Chaincase	Chaincase	Chaincase	Chaincase	Chaincase	Chaincase	Chaincase
-RA	Drive/Driven Clutch	P-85/TEAM® Boss	P-85 / TEAM® LWT	P-85 / TEAM® LWT	P-85 / TEAM® LWT	P-85 / TEAM® LWT	P-85 / TEAM® LWT	CVTech PowerBloc50 / Invance	CVTech PowerBloc50 / Invance
DRIVETRAIN	Exhaust	Single, 3 Stage VES w/Actuator	SC VES, Single // 3 Stage VES	SC VES, Single // 3 Stage VES	Single, 3 Stage VES w/Actuator	SC VES, Single	SC VES, Single	Single	Single
B.	Fuel System	Cleanfire® Injection	Cleanfire® Injection	Cleanfire® Injection	Cleanfire® Injection	Cleanfire® Injection	Cleanfire® Injection	Carbureted	Carbureted
8 8	Ignition	Cleanfire® 3D	DC-SDI // Cleanfire® 3D	DC-SDI // Cleanfire® 3D	Cleanfire® 3D	DC-SDI	DC-SDI	CDI	CDI
ENGINE	Engine Type/Cooling	Liquid Cooled	Liquid Cooled	Liquid Cooled	Liquid Cooled	Liquid Cooled	Liquid Cooled	Fan Cooled	Fan Cooled
面	Cylinders-Displacement (cc)	2-795	2-599 // 2-795	2-599 // 2-795	2-795	2-599	2-599	2-544	2-544
	Bore x Stroke (mm)	85 x 70	77.25 x 64 // 85 x 70	77.25 x 64 // 85 x 70	85 x 70	77.25 x 64	77.25 x 64	73 x 65	73 x 65
	Front Shocks	Polaris IFP	Walker Evans® Hi-Lo Speed Comp. Adj. Piggyback Needle	Walker Evans® Comp. Adj. Piggyback Needle	SnowCheck Select Option	FOX,® IFP	RydeFX® MPV	RydeFX® MPV	RydeFX® MPV
ļ	Front Suspension	AXYS®	AXYS®	AXYS®	AXYS®	PRO-RIDE®	PRO-RIDE®	PRO-RIDE®	PRO-RIDE®
NO	Front Track Shock	Polaris IFP	Walker Evans® Hi-Lo Speed 2.0" Comp. Adj. Piggyback Needle	Walker Evans® Comp. Adj. Piggyback	SnowCheck Select Option	FOX,® IFP	RydeFX® MPV	RydeFX® MPV	RydeFX® MPV
NSI	Front Travel (in./cm.)	9.3 / 23.6	9.3 / 23.6	9.3 / 23.6	9.9 / 25.2	9 / 22.9	9 / 22.9	7.1 / 18	7.1 / 18
SUSPENSION	Rear Suspension	Titan Articulated	PRO-XC™	PRO-XC™	PRO-XC™	INDY®	INDY®	INDY®	INDY®
ns	Rear Track Shock	Polaris IFP	Walker Evans® Hi-Lo Speed Comp. Adj. Piggyback Needle	Walker Evans® Comp. Adj. Piggyback Needle	SnowCheck Select Option	FOX,® IFP	RydeFX® MPV	RydeFX® MPV	RydeFX® MPV
ļ	Rear Travel (in./cm.)	16.5 / 41.9	13.6 / 34.5	13.6 / 34.5	13.6 / 34.5	13.9 / 35.3	13.9 / 35.3	13.9 / 35.3	14.1 / 35.8
ļ	Ski Type	PRO-FLOAT	PRO-STEER	PRO-STEER	PRO-STEER	PRO-STEER	INDY®	PRO-STEER	PRO-STEER
	Track Width/Length/Height (in.)	20 x 155 x 1.375 Ripsaw	15 x 121 x 1.35 Cobra	15 X 120 X 1.25 Ripsaw II	SnowCheck Select Option	15 x 121 x 1.0 HackSaw	15 x 121 x .91 Shockwave	15 x 121 x .91 Shockwave	15 x 144 x 1.35 Cobra
ļ	12v Outlet	Standard	Accessory	Accessory	Accessory	Accessory	Accessory	Accessory	Accessory
-	Color / Graphics	White Lightning	SnowCheck Select Option	Radar Blue // Black Pearl	SnowCheck Select Option	Gloss Black	White Lightning	INDY® Red	INDY® Red
	Electric Start	Standard	SnowCheck Select Option	Option / Accessory	SnowCheck Select Option	Option / Accessory	Option / Accessory	Option / Accessory	Option / Accessory
ŀ	Fuel Gauge	Electronic	Electronic	Electronic	Electronic	Mechanical	Mechanical	Mechanical	Mechanical
	Hand & Thumb Warmers	Std. Adjustable	Std. Adjustable	Std. Adjustable	Std. Adjustable	Std. Adjustable	Std. Adjustable	Std. Adjustable	Std. Adjustable
	Handlebar Type	Steel w/Mountain Hoop	One Piece IQR Hooked	One Piece Hooked	One Piece Hooked	Standard One Piece	Standard One Piece Low	Standard One Piece	Standard One Piece
}	Riser Type	3.5" (89mm) Fixed	3.5" (89mm) Fixed	2.36" (60mm) Fixed	SnowCheck Select Option	4.5" (115mm) Fixed	4.5" (115mm) Fixed	3.5" (89mm) Fixed	3.5" (89mm) Fixed
ES	Heated Passenger Grips	Accessory	N/A	N/A	N/A	N/A	N/A	N/A	N/A
FEATURES	Mirrors	Accessory	Accessory	Accessory	Accessory	Accessory	Accessory	Accessory	Accessory
FEA	Rear Rack / Tow Hitch	Accessory / Standard	Accessory	Accessory	N/A	Accessory	Accessory	Accessory	Accessory
- 1	Reverse	H-L-N-R	PERC®	PERC®	PERC®	PERC®	PERC®	PERC®	PERC®
ŀ	Storage Soot Type	Accessory	Standard AVVC® Performance	Accessory	Standard AXYS® Performance	Accessory INDY® PRO-RIDE®	Accessory INDY® PRO-RIDE®	Accessory	Accessory INDY® PRO-RIDE®
ł	Seat Type	AXYS® Comfort Seat	AXYS® Performance	AXYS® Performance	••••••	• • • • • • • • • • • • • • • • • • • •	• • • • • • • • • • • • • • • • • • • •	INDY® PRO-RIDE®	•
ł	Security System	Option / Accessory	Option / Accessory	Option / Accessory	Option / Accessory SnowCheck Select Option	Option / Accessory	Option / Accessory	N/A	N/A
ł	Speedometer Tachometer	Digital Digital	SnowCheck Select Option	Digital Digital	SnowCheck Select Option	Digital Digital	Digital Digital	Digital Digital	Digital Digital
	Temp / Low Oil Light	Digital Digital	SnowCheck Select Option SnowCheck Select Option	Digital High Temp / Low Oil Light	SnowCheck Select Option	Digital High Temp / Low Oil Light	Digital High Temp / Low Oil Light	Digital Low Oil Light	Digital Low Oil Light
ł	Windshield	AXYS® Tall 20", Clear	SnowCheck Select Option	AXYS® Mid 18.5", Smoke	SnowCheck Select Option	PRO-RIDE® Mid 14.5", Clear	PRO-RIDE® Mid 14.5", Clear	PRO-RIDE® Mid 14.5", Clear	PRO-RIDE® Mid 14.5", Clear
	vriilubiilelu	ANTO TOTTEU, CIECT	anowonesk agiest obtigit	AVIO. MIN TO'S 'SHINKE	OHOMOHERN JEIERT ANTHULI	I NOTATOET WIN 14.0 , CIERI	T NOTATOET WILL 14.0 , CIERL	T NOTRIDET WILL 14.0 , CIERL	I NUTRIDET WIID 14.0 , CIERI



								-	
550 INDY*LXT 144	550 INDY"LXT 144	550 INDY" ADVENTURE 155	550 INDY" ADVENTURE 144	600 VOYAGEUR" 144	550 VOYAGEUR* 144	550 VOYAGEUR® 155	550 WIDETRAKLX	120 INDY*	
11.5 / 43.5	11.5 / 43.5	11.5 / 43.5	11.5 / 43.5	12 / 45.4	11.5 / 43.5	11.5 / 43.5	11/41.6	.5/1.9	
54/137	54/137	56/142	54/137	54.5 / 138.5	54 / 137	56 / 142	51 / 129.5	31/78	
48/122	48 / 122	48/122	48/122	45 / 114.3	46.5/118	48 / 122	43.5 / 110.5	34/86	
Two	Two	Two	Two	One	One	One	Two	One	
42.5/108	42.5 / 108	39 / 99.1	42.5 / 108	39 - 40 - 41 / 99.1 - 101.6 - 104.1	39 - 41 / 99.1 - 104.1	39/99.1	38 / 96.5	30/76	
467/212	467 / 212	524 / 238	498 / 226	486 / 220	465/211	478.5 / 217	613 / 278	147 / 66	
124/315	124/315	132.25 / 335.9	124/315	127/322.6	131.8 / 332.2	132.25 / 335.9	128 / 325.1	75/190	
RMK® Hydraulic	RMK® Hydraulic	RMK® Hydraulic	RMK® Hydraulic	AXYS® Radial	RMK® Hydraulic	RMK® Hydraulic	RMK® Hydraulic	Mechanical Drum	
Chaincase	Chaincase	Chaincase	Chaincase	Chaincase	Chaincase	Chaincase	Chaincase	Chaincase	
CVTech PowerBloc50 / Invance	CVTech PowerBloc50 / Invance	CVTech PowerBloc50 / Invance	CVTech PowerBloc50 / Invance	P-85/TEAM®LWT	CVTech PowerBloc50 / Invance	CVTech PowerBloc50 / Invance	P-85/TEAM®LWT	P-40	
Single	Single	Single	Single	SC VES, Single	Single	Single	Single	Single	
Carbureted	Carbureted	Carbureted	Carbureted	Cleanfire® Injection	Carbureted	Carbureted	Carbureted	1-BV18	
CDI	CDI	CDI	CDI	DC-SDI	CDI	CDI	CDI	Transistor	
Fan Cooled	Fan Cooled	Fan Cooled	Fan Cooled	Liquid Cooled	Fan Cooled	Fan Cooled	Fan Cooled	Fan Cooled	
2-544	2-544	2-544	2-544	2-599	2-544	2-544	2-544	1-121	
73 x 65	73 x 65	73 x 65	73 x 65	77.25 x 64	73 x 65	73 x 65	73 x 65	60 x 43	
RydeFX® MPV	RydeFX® MPV	RydeFX® MPV	RydeFX® MPV	RydeFX® MPV	RydeFX® MPV	RydeFX® MPV	Nitrex	Steel Monotube	
PRO-RIDE®	PRO-RIDE®	PRO-RIDE® RMK®	PRO-RIDE®	AXYS® RMK® Adjustable	PRO-RIDE® RMK® Adjustable	PRO-RIDE® RMK® Adjustable	IFS	IFS	
RydeFX® MPV	RydeFX® MPV	RydeFX® MPV	RydeFX® MPV	RydeFX® MPV	RydeFX® MPV	RydeFX® MPV	Nitrex	N/A	
7.1 / 18	7.1 / 18	9/22.9	7.1 / 18	9.3 / 23.6	7.1/18	9 / 22.9	7.2 / 18.4	3/7.6	
INDY®	INDY®	INDY® Articulated	INDY®	IGX 144	INDY®	INDY® Articulated	WideTrak Articulated	Mini INDY®	
RydeFX® MPV	RydeFX® MPV	RydeFX® MPV	RydeFX® MPV	RydeFX® MPV	RydeFX® MPV	RydeFX® MPV	Nitrex	N/A	
14.1 / 35.8	14.1 / 35.8	15/38	14.1 / 35.8	16/40.6	14.1 / 35.8	15/38	9 / 22.9	7 / 17.78	
PRO-STEER	PRO-STEER	PRO-FLOAT	PRO-STEER	Gripper	Gripper	PRO-FLOAT	PRO-FLOAT	Composite	
15 x 144 x 1.0 Energy	15 x 144 x 1.0 Energy	15 x 155 x 1.6 Cobra	15 x 144 x 1.35 Cobra	15 x 144 x 2.0 Series 4	15 x 144 x 1.35 Cobra	15 x 155 x 1.6 Cobra	20 x 156 x 1.00 Shockwave	10 x 69 x .79 Tri-Star	
Accessory	Accessory	Accessory	Accessory	Accessory	Accessory	Accessory	Standard	N/A	
Sonic Blue	Vogue Silver	Black Pearl	Black Pearl	INDY® Red	INDY® Red	INDY® Red	Black	INDY® Red	
Standard	Standard	Standard	Standard	Standard	Standard	Standard	Standard	N/A	
Mechanical	Mechanical	Mechanical	Mechanical	Electronic	Mechanical	Mechanical	Mechanical	N/A	
Std. Adjustable	Std. Adjustable	Std. Adjustable	Std. Adjustable	Std. Adjustable	Std. Adjustable	Std. Adjustable	Std. Adjustable	N/A	
Standard One Piece	Standard One Piece	Utility Mid One Piece	Utility Mid One Piece	Steel 144"	Standard One Piece	Utility Mid One Piece	Utility Tall One Piece	Mini INDY®	
3.5" (89mm) Fixed	3.5" (89mm) Fixed	3.5" (89mm) Fixed	3.5" (89mm) Fixed	3.5" (89mm) Fixed	3.5" (89mm) Fixed	3.5" (89mm) Fixed	Fixed	Fixed	
N/A	N/A	N/A	N/A	N/A	N/A	N/A	Accessory	N/A	
Standard	Standard	Standard	Standard	Accessory	Accessory	Accessory	Accessory	N/A	
Standard / Accessory	Standard / Accessory	Standard	Standard	Standard	Standard	Standard	Standard	N/A	
PERC®	PERC®	PERC®	PERC®	PERC®	PERC®	PERC®	Hi - Low - N - PERC®	N/A	
Accessory	Accessory	Standard	Standard	Standard	Accessory	Accessory	Standard	N/A	
2-Up Fixed Backrest	2-Up Fixed Backrest	INDY® PRO-RIDE®, Lock & Ride®	INDY® PRO-RIDE®, Lock & Ride®	AXYS® Performance	INDY® PRO-RIDE®	INDY® PRO-RIDE®	2 Pass. w/ Storage, Adj.	Mini INDY®	
N/A	N/A	N/A	N/A	N/A	N/A	N/A	N/A	N/A	
	D' 'l I	Digital	Digital	Digital	Digital	Digital	Analog	N/A	
Digital	Digital	Digital	Digital						
Digital Digital	Digital Digital	Digital	Digital	Digital	Digital	Digital	N/A	N/A	
	• · · · · · · · · · · · · · · · · · · ·	·······	······································	•		Digital Low Oil Light	N/A Low Oil Light	N/A Low Oil Light	







Photographed using a highly skilled professional operator under controlled conditions. Polaris recommends that all riders take a training course. Do not attempt maneuvers beyond your capability. Always wear a helmet and other safety apparel. Never drink and ride. Snowmobile depicted in this brochure may feature Polaris\* parts and accessories and are not standard features of the base model snowmobile they accompany. All performance and/or feature and benefit caliams are based upon competitive data available at time of printing. For your nearest dealer, call 18-00-POLARIS to waw.terraindomination.com. 'Unless noted, trademarks are the property of Polaris Industries in., Pro Tapare' is a registered trademark of Lacy Distribution, Inc. TEAM\* is a registered trademark of EVAM\* is a registered trademark and Ryde AFX\*\* is a trademark of Arvin Technologies, Inc. FOX\*\* is a trademark of FOX Racing Shox. Walker Evans\*\* is a trademark of Walker Evans Enterprises Corporation. SNOWGOER\*\* is a registered trademark of EVAM\* is a trademark of EVAM\*. In this brochure are based upon current knowledge and printed material available at time of publication. All pricing, specifications, and descriptions are subject to change without notice, and Polaris assumes no responsibility for changes in pricing or specifications. Polaris assumes no responsibility for any inaccuracies, opinions, or omissions in this brochure.

Polaris Sales Inc., 2100 Hwy. 55, Medina, MN 55340 (763) 542-0500 Fax (763) 542-0599

Polaris Industries LTD. 50 Prairie Way, Winnipeg, Manitoba Canada R2J 3J8 (204) 925-7100 Fax (204) 925-7110

















For every sled sold, Polaris makes a donation to your state or provincial association to help build awareness and membership.