Technical sheet:

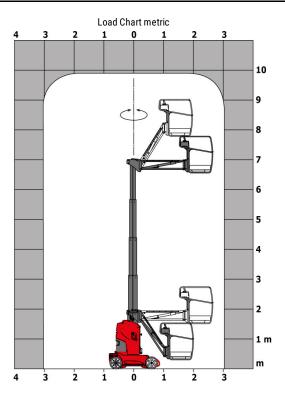
VJR 26



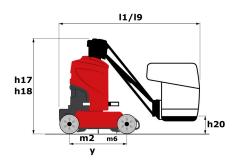


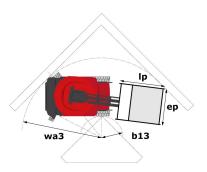
		VJR 26 - Created on September 19, 2021 at 12:39:12 p.m. UTC	
Capacities		Metric	
Working height	h21	9.85 m	
Platform height	h7	7.85 m	
Max. outreach	r1	3.15 m	
Overhang	h31	6.67 m	
Pendular arm rotation (bottom)		+-70 °	
Platform capacity	Q	200 kg	
Turret rotation		350 °	
Number of people (inside / outside)		2/1	
Weight and dimensions			
Platform weight*		2650 kg	
Platform dimensions (length x width)	lp / ep	1.11 m x 0.93 m	
Overall width	b1	0.99 m	
Overall length	l1	2.80 m	
Overall height	h17	1.99 m	
Floor height (access)	h20	0.51 m	
Jib length	I13	1.50 m	
Internal turning radius (over tyres)	b13	0.59 m	
External turning radius	Wa3	2.09 m	
Plugs / stability bars ground clearance	m6	0.02 m	
Ground clearance at centre of wheelbase	m2	0.09 m	
Wheelbase	Y	1.20 m	
Performances			
Drive speed - stowed		5 km/h	
Drive speed - raised		0.65 km/h	
Gradeability		25 %	
Permissible leveling		2 °	
Wheels			
Tyres type		Solid non-marking tires	
Dimensions of front wheels / rear wheels		0.41 x 0.13m - 0.41 x 0.13m	
Drive wheels (front / rear)		0 / 2	
Steering wheels (front / rear)		2 / 0	
Braking wheels (front / rear)		0 / 2	
Engine/Battery			
Electric Pump		3 kW	
Number of hydraulic pump / Capacity of hydraulic pump		2 x 4.20 cm ³	
Battery / Batteries capacity		24 V / 250 Ah	
Integrated charger (V / A)		24 V / 30 mA	
Miscellaneous			
Number of cycles with STD Battery (HIRD)		29	
Ground Pressure		11.80 daN/cm ²	
Hydraulic Pressure		140 Bar	
Hydraulic tank capacity		22	
Standards compliance			
This machine is in compliance with:		ANSI A92.20-2018 CSA B354.6 ICES-002-Issue 6 Standard Canadian EMC	

Load chart



Dimensional drawing







Equipment

Standard

110 V plug with differential circuit breaker

Audible alarm and illuminated indicator lamp (leveling, overload, lowering)

Battery charge indicator lamp

CAN bus technology

Emergency stop button in platform and on frame

Fixed pothole protection

Fork pockets

Horn in the platform

Hour meter

Integrated diagnostic assistance

Manual emergency lowering

Multi-voltage integrated charger

Negative-type braking on rear wheels

Non-marking rubber tyres

Pendular arm

Platform with open-work floor

Proportional controls

Slinging and securing rings

Tool box in platform

Traction battery

Optional

Access control keypad for easy link

Air predisposition

Beep on every movement

Biodegradable oil

Coded anti-start

Extreme cold oil

Water predisposition

Working headlight in platform





Siège Social 430 rue de l'Aubinière - 44150 Ancenis Cedex - France Tel: +33(0)2 40 09 10 11 - Fax: +33 (0)2 40 09 10 97 www.manitou.com



This brochure describes versions and configuration options for Manitou products which may be fitted with different equipment. The equipment described in this brochure may be standard, optional or not available depending on version. Manitou reserves the right to change the specifications shown and described at any time and without prior warning. The manufacturer is not liable for the specifications given. For more information, contact your Manitou dealer. Non-contractual document. Product descriptions may differ from actual products. List of specifications is not comprehensive. The logos and visual identity of the company are the property of Manitou and may not be used without authorisation. All rights reserved. The photos and diagrams contained in thisbrochure are provided for information only.

MANITOU BF SA - Limited company with board of directors - Share capital: 39,668,399 euros - 857 802 508 RCS Nantes